resideo Balancing valves

Braukmann V5012C

Kombi-DP Diaphragm Unit

Retrofit automatic DP controller

APPLICATION

The V5012C Kombi-DP diaphragm unit is installed onto a V5010 Kombi-3-plus BLUE or V5032 Kombi-2-plus return mains balancing valve and connected to a V5000 Kombi-3-plus RED or V5100 Stop Valve-3 supply mains valve with the supplied impulse tube.

It is used in systems with variable volume flows, for example two-pipe heating systems or district heating exchangers, and supports a hydronic balance by keeping the differential pressure over consumers at a constant preset level even under changing flow conditions. The V5012C Kombi-DP diaphragm unit can be fitted to the Kombi-Valves at any time, even when the system is under pressure and in operation – operation of the system does not have to be interrupted to install the V5012C Kombi-DP.

SPECIAL FEATURES

- Retrofittable without interrupting operation of the system
- Rugged design
- Two presetting ranges available: 0.1...0.3 bar or 0.3...0.6 bar differential pressure
- Suitable for V5010 Kombi-3-Plus BLUE DN10...DN40 and V5032 Kombi-2-Plus DN15...DN40



TECHNICAL DATA

Media	
Medium:	Water or water-glycol
	mixture, quality to VDI 2035
pH-value:	89.5
Pressure values	
Operating pressure:	max. 10 bar (145 psi)
Differential pressure:	max. 2.0 bar (29 psi)
Differential pressure:	
presetting range:	
V5012C0103:	0.10.3 bar (1.454.35 psi)
V5012C0306:	0.30.6 bar (4.358.70 psi)
Operating temperatures	
Operating temperature:	2130°C (36266°F)
Specifications	
Factory setting:	
V5012C0103:	0.1 bar (1.45 psi)
V5012C0306:	0.3 bar (4.35 psi)
k _{vs} (_{cv})-values:	See chapter control
	characteristics

CONSTRUCTION

Overview		Components	Materials
	1	Diaphragm spring, Diaphragm housing with connections for impulse tube and valve	Stainless steel
	2	Spindle	Stainless steel
		Not depicted components:	
		Tappet	Brass
1		Supply valve adapter to install impulse tube to supply mains valve (suitable for V5000 Kombi-3-plus RED and V5100 Stop Valve-3)	-
		Diaphragm and soft seals	EPDM
		Impulse tube	Copper

METHOD OF OPERATION

The V5012C Kombi-DP diaphragm unit is installed onto a V5010 Kombi-3-plus or V5032 Kombi-2-plus return mains balancing valve and connected to a supply mains valve with the supplied 4×1 mm copper impulse tube and compression fittings.

Suitable supply valves are the V5000 Kombi-3-plus RED or the V5100 Stop Valve-3 which are both compatible with the supply valve adapter of the V5012C Kombi-DP kit.

The pressure of the supply pipeline is led to the Kombi-DP via the impulse tube and acts onto the top of the diaphragm, the pressure of the return pipeline is led to the Kombi-DP through the return valve and acts onto the bottom of the diaphragm.

When the supply pressure increases, the diaphragm inside the Kombi-DP is pushed down against the return pressure.

The diaphragm acts onto the insert of the connected return valve and the flow is throttled.

When the supply pressure decreases, the diaphragm inside the Kombi-DP is pushed open by the return pressure.

The diaphragm moves up, releasing the insert of the return valve and the flow increases.

The desired differential pressure can be preset from 0.1...0.3 or from 0.3...0.6 bar, depending on the type used.

INSTALLATION GUIDELINES

Installation Example

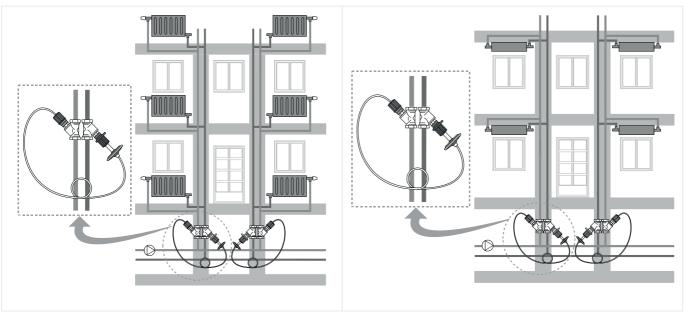
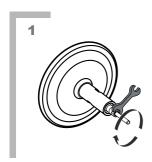


Fig. 1. V5012C Kombi-DP in a two-pipe heating system


Fig. 2. V5012C Kombi-DP in a cooling system

Changing the presetting

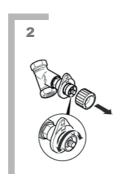


0103 - 0.017 bar 0306 - 0.027 bar

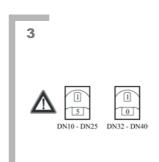
Installation



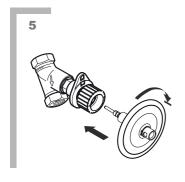
Return valve: V5010 Kombi-3-plus BLUE or V5032 Kombi-2-plus

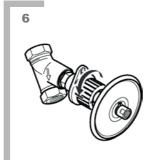


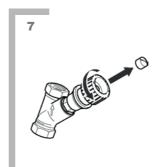
See 3



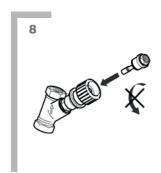




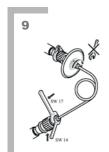


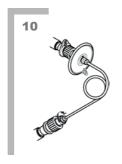


Supply valve:V5000 Kombi-3plus REDor V5100 Stop Valve-3

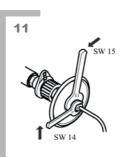


Insert but do not screw in





Vent over diaphragm connection



TECHNICAL CHARACTERISTICS

Control Characteristics

Note: Below control characteristics refer to the combination of a V5012C Kombi-DP with a V5010 Kombi-3-plus BLUE or V5032 Kombi-2-plus balancing valve.

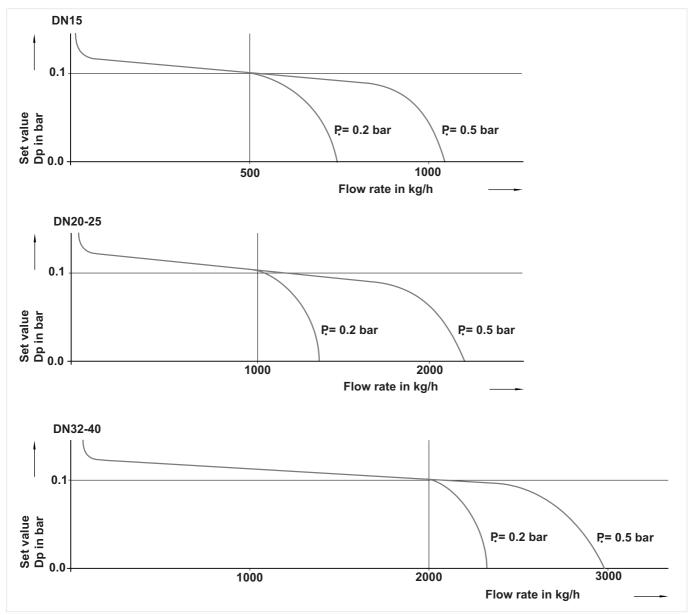


Fig. 1 Control characteristic of V5012C0103, set at 0.1 bar Dp (factory setting)

kvs-values and flow rates

DN		10	15	20	25	32	40
k _{vs} -val	ue	1.50	1.50	3.50	3.50	5.50	5.50
cv-valı	ue	1.76	1.76	4.10	4.10	6.44	6.44
Liter/h	Q min	20	20	40	40	80	80
	Q nom	500	500	1.000	1.000	2.000	2.000
	Q max	750	750	1.500	1.500	2.500	2.500

Note: The pump pressure must be set at least 0.1 bar above the presetting value, e.g. Dp 0.3 Po 0.4 bar; Dp 0.6 Po 0.7 bar. The total pressure drop across supply and return valve, taking the V5012C Kombi-DP presetting into account, can be calculated with Valve Sizing Software.

The V5012C0103 is factory set to 0.1 bar. The presetting can be increased to max. 0.3 bar. In that case the control curve as displayed in chapter control characteristics moves in parallel to the presetting value.

The V5012C0306 is factory set to 0.3 bar. The presetting can be increased to max. 0.6 bar. The control curve as displayed in chapter control characteristics moves in parallel to the presetting value.

In some special cases, e.g. heating systems with unrestrichted TRVs, the flow can additionally be throttled by reducing the presetting value of the balancing valve.

Effect of different valve presettings on kvs-value

	Presetting of Balancing Valve						
DN	1.5	1.4	1.2	1.0	0.8	0.6	0.4
10	1.50	1.45	1.35	1.25	1.15	0.95	0.70
15	1.50	1.45	1.35	1.25	1.15	0.95	0.70
20	3.50	3.40	3.30	3.10	2.80	2.45	1.80
25	3.50	3.40	3.30	3.10	2.80	2.45	1.80
32	-	-	-	5.50	5.20	4.45	-
40	-	-	-	5.50	5.20	4.45	-

Note: The V5010 Kombi-3-plus BLUE or V5032 Kombi-2-plus balancing valve has to be preset to 1.5 (sizes DN10...DN25) or to 1.0 (sizes DN32...DN40) when used with the V5012C Kombi-DP diaphragm unit. Lower presettings can be used to further throttle down the flow.

DIMENSIONS

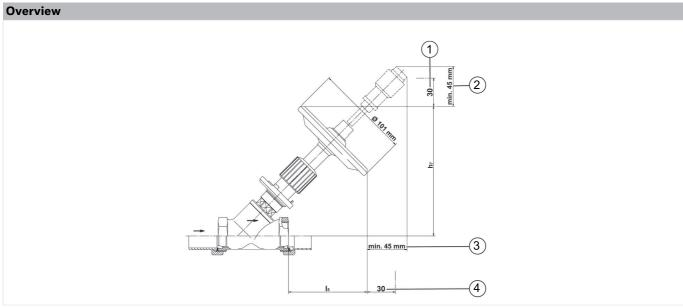


Fig. 1. V5012C Kombi-DP diaphragm unit with V5010 Kombi-3-plus BLUE or V5032 Kombi-2-plus

- 1 Installation space required
- **2** Additional space required for optional VA2503B001
- **3** Additional space required for optional VA2503B001
- 4 Installation space required

Valve size	V5012C0103 V5012C0306			C0306
DN	h ₇	l ₅	h ₇	l ₅
10	135	95	145	102
15	135	95	146	103
20	150	100	161	111
25	150	90	161	101
32	185	105	196	116
40	185	100	196	111

Note: The V5012C is not supplied with valve. All dimensions in mm.

ORDERING INFORMATION

Options

Order text:	Presetting range:	OS-No.:
V5012C Kombi-DP diaphragm	0.10.3 bar (1.454.35 psi)	V5012C0103
unit	0.30.6 bar (4.358.70 psi)	V5012C0306

Box contents

- Diaphragm unit
- Supply valve adapter
- \bullet Copper impulse tube 4 x 1 mm, length 800 mm
- Suitable compression fittings
- Installation and operating instructions

Accessories

	Descriptio	n	Dimension	Part No.		
VA2502		Spring to reduce differential pressure presetting by 0.05 bar (0.73 psi)				
		for V5012C0103 only		VA2502A002		
	VA2503	External presetting device for installation bet and impulse tube	ween Kombi-Di	aphragm Unit		
		for V5012C0103 only (not with VA2504A001)		VA2503A001		
	VA2504	Angle adapter				
		for all V5012 Kombi-DP		VA2504A001		
	VS5500	Compression fitting for 6 x 1 mm copper impu	lse tube			
		for all V5012 Kombi-DP		VS5500A008		
	VS5501	Shut-off fitting R 1/4"				
		for all V5012 Kombi-DP		VS5501A008		

Spare Parts

Overview		Description	Dimension	Part No.
	1	Impulse tube		
				VS5001A006
1				



Ademco 1 GmbH, Hardhofweg 40, 74821 MOSBACH, GERMANY

Phone: +49 6261 810 Fax: +49 6261 81309